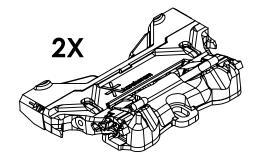
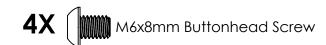


Dual-Speed Riser

Assembly and Use Instructions

PARTS:





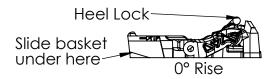
Dual-Speed Riser:

Operation:

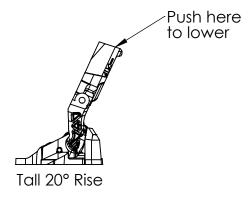
- Slide basket of ski pole under tall riser to flip up
- Flip riser to short position or long position with tip of ski pole Lower riser by pushing on tall riser towards tail of ski 2.
- 3.

Heel Lock Operation:

- Flip Heel Lock up
- 2. Close Heelcup Lever to engage pins with Heel Lock









Scan QR Code for video instructions or visit www.splitboardbindings.com/products/flip-speed-riser

Dual-Speed Riser Instructions PAGE 1 OF 1